# TIPS TO CREATE SAC BRANDED ASSETS

# LOGOS

Always have SAC logo on your designs

#### SIX VERSIONS OF THE LOGO AND ITS USAGE









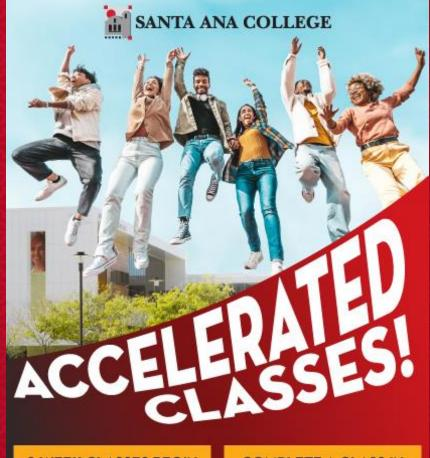




SIX VERSIONS OF THE LOGO AND ITS USAGE

**SAMPLE** 





8-WEEK CLASSES BEGIN APRIL 15 COMPLETE A CLASS IN HALF THE TIME!

ENROLL TODAY AT SAC.EDU/ACCELERATED





# LOGO MISUSE

Do not use outdated logos

Do not stretch or condense

Do not alter color









Do not alter the proportions

Do not recreate the logo

Do not rotate the logo







Do not add effects to any element of the brand

Do not change the typeface

Do not invert the logo







### Branded font

Neutraface Family

Muli Family


• Garamond Pro


# ADA approved system font

- Arial Family
- Helvetica Family

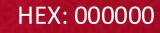
- Tahoma Family
- Verdana Family


# Colors





HEX: E31837






HEX: 9D9FA2


HEX: FFB600


## Gradient



### Dos and Don'ts - Gradient

#### DO NOT FADE TO WHITE





INSTEAD, FADE TO A DARKER SHADE



## Dos and Don'ts - Text

#### DO NOT PUT TEXT ON TOP OF TWO OBJECTS







HYGIENE SUPPORT

INSTEAD, SEPARATE THEM



## Dos and Don'ts - CONTRAST

MAKE SURE THE DESIGN IS HIGH CONTRAST





OTHERWISE, OUR MARQUEE WON'T SHOW



# Dos and Don'ts - CONTRAST (CONT.)

DO NOT USE BLACK TEXT ON RED, THIS CREATES CONTRAST ISSUE



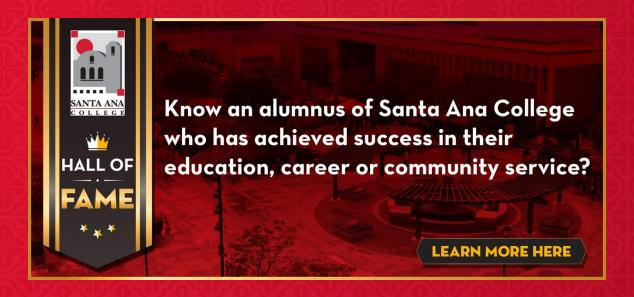


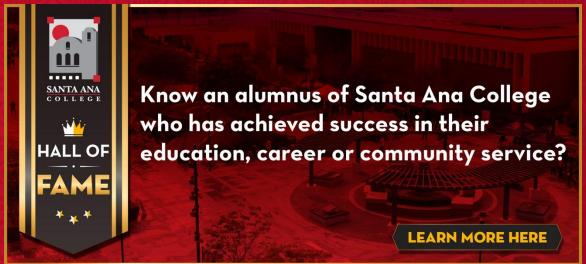
INSTEAD, USE WHITE TO BRING UP MORE CONTRAST



## dos and don'ts - LOGOS

#### PLEASE AVOID HAVING A TIGHT BOX AROUND THE LOGO





#### INSTEAD, USE TRANSPARENT LOGO



# Dimensions for your designs

**JSC Monitor:** 1920 px x 1080 px

**Marquee on Bristol:** 2090 px x 950 px

**Instagram Post:** 800 px x 1000 px

Please send us JPEG files



# Requesting logos, fonts, photos

PLEASE REACH OUT TO

**YUHONG CAO** 

**YOUNG KIM** 

CAO\_YUHONG@SAC.EDU

KIM YOUNG@SAC.EDU

QUESTIONS? REACH OUT TO US TOO!

